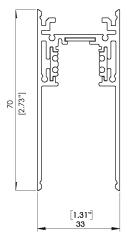
# FineLINE Pendent/Surface Profile



FineLine Pendent/Surface is a compact and multifunctional aluminium low voltage profile system with a 33mm (1.31") overall width, which can be installed either as a surface mounted profile or suspended from cables or rods.

This system incorporates a 48v low voltage track with a magnetic snap in connection for the lighting fixtures and an integrated databus for lighting control.

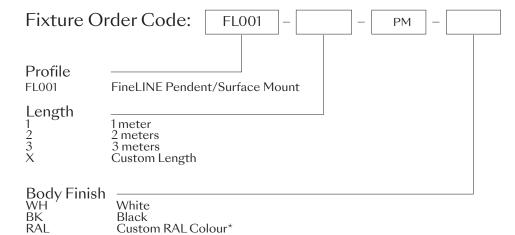


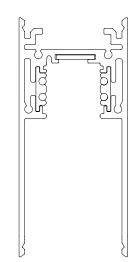
FL001-PM/SM



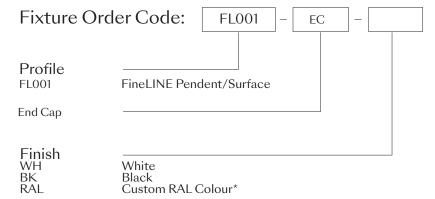
 Project Ref:\_\_\_\_\_\_
 Location Ref:\_\_\_\_\_\_

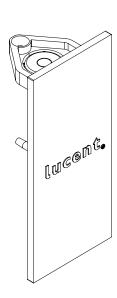
## FineLINE Pendent/Surface Profile





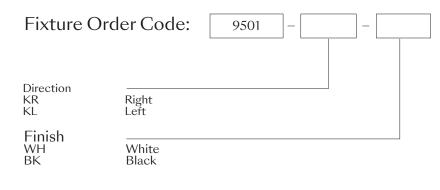
## Pendent/Surface End Cap

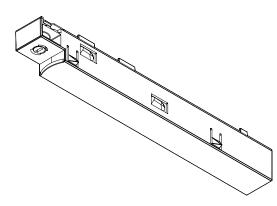




Note: Individual items, be sure to order correct quantity.

### **End Feed**





# lucent

Project Ref:	Location Ref:
,	· · · · · · · · · · · · · · · · · · ·

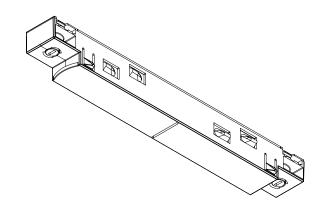
## Joining Connector

Fixture Order Code: 95

9503 – S –

Finish WH BK

White



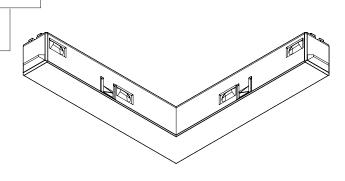
## **Corner Connector**

Fixture Order Code:

9511 – KE –

Finish WH BK

White Black



# FineLine Pendent/Surface Corner Section

Fixture Order Code:

FL001 - 90 -

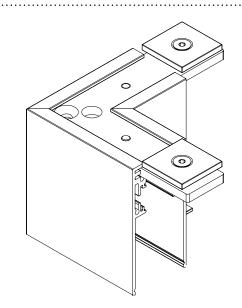
FineLINE Profile

Corner Section

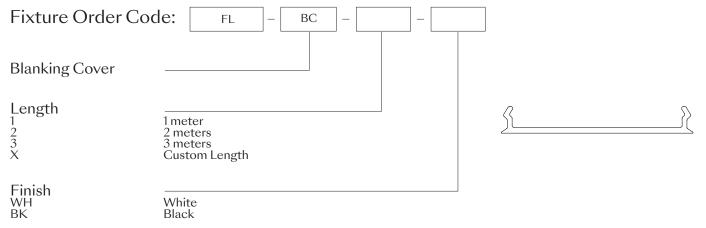
Body Finish

VH ' White K Black Al Custo

Custom RAL Colour\*



Project Ref:		Location Ref:	
Single Suspension Fixture Order Coc			
Cable Length 1.5 3 5	1.5 meters 3 meters 5 meters		
Joining Suspension	n Kit		
Fixture Order Cod	le: 9500 - KIT2 -		
Cable Length 1.5 3 5	1.5 meters 3 meters 5 meters		
Optional Blanking Cover Acessory			





Project Ref:\_\_\_\_

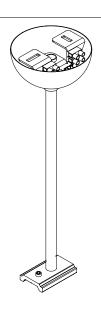
Location Ref:

1.2m Hollow Rod Suspension with wiring terminal - Single

Fixture Order Code:

Finish W2

White Black



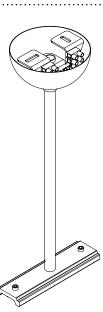
Note: Hollow rod- for cable access.

1.2m Hollow Rod Suspension with wiring terminal - Joining

Fixture Order Code:

Finish W2

White Black



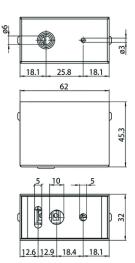
Note: Hollow rod- for cable access.

Ceiling mounting box with wiring terminal

Fixture Order Code:

Finish W2 B

White Black





Project Ref:	Location Ref:
1m Solid Rod Suspension - Single Fixture Order Code: S9000 - P3 -	KIT1 –
Finish W2 White Black  Note: Solid rod- No cable access.	
1m Solid Rod Suspension - Joining  Fixture Order Code: S9000 - P3 - Einish	KIT2 -
W2 White B Black  Note: Solid rod- No cable access.	



#### **Technical Details**

\*Custom RAL code must be specified. Custom RAL colours can increase prices and lead times

Dimming. Whilst Lucent can offer the majority of its luminaires with various dimming options, it remains the responsibility of the specifier/installer to check and ensure compatibility of any control equipment used. Additional cabling may be required depending on the dimming protocol specified.

The exact dimming protocol must be confirmed to allow the selection of suitable drivers or bluetooth devices.

^ Depth indicated is the minimum recess depth for the luminaire with a remote mounted LED driver. Installing a driver through either the luminaire cut-out or installation kit may require additional recess depth, please refer to the relevant luminaire installation instructions for further details. Data correct at time of publishing

First Fix Requirement. Luminaire comprised of fixture body with ceiling trim and installation kit, which is to be fitted into the ceiling once finished. Ensure correct alignment of the installation kit before final assembly (see luminaire instllation instructions for details)

IP Rating. Tested from underside of the ceiling

It is the policy of Lucent Lighting to continually review and improve its products and therefore reserve the right to change any details of product or withdraw specifications without prior notice.

Luminaires designed to comply with EN60598 and all other relevant standards.

This specification sheet supersededs all previous versions.

All intellectual property rights pertaining to the product described above and to this document are owned by or licensed to Lucent Lighting Ltd.

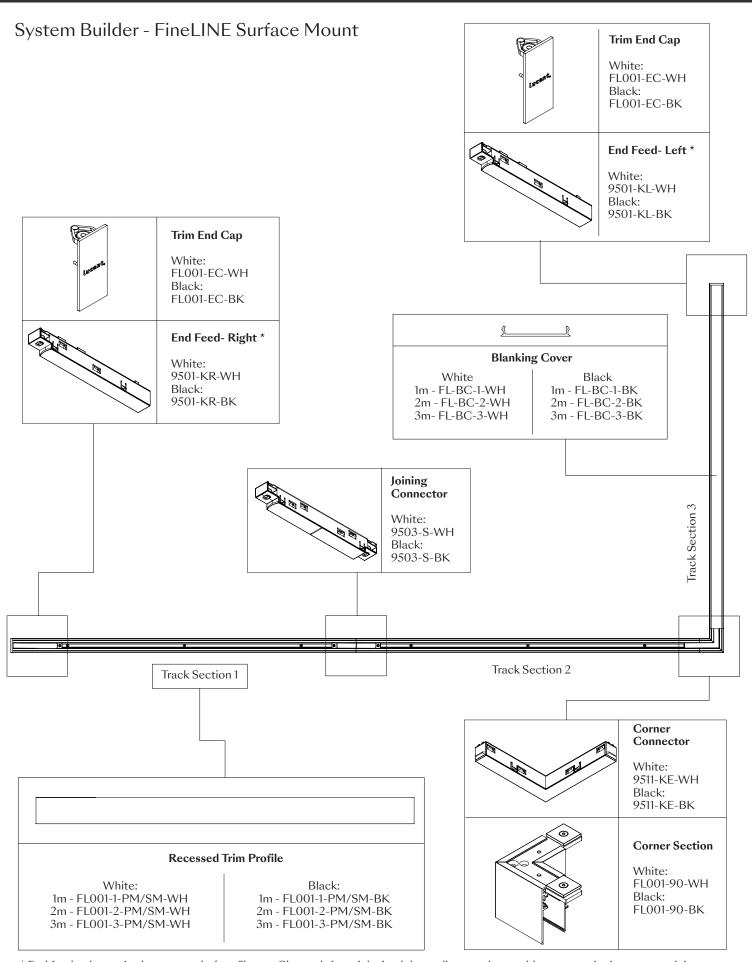
We reserve the right to take whatever action is necessary to protect those intellectual property rights.

Please notify Lucent Lighting Ltd of any inaccuracies immediately. E&OE

#### Compatable Products

The Lucent FineLINE system is compatable with the following product ranges:

- TubeLED Mini LED spotlights
- TubeLED Micro LED spotlights
- TubeLED Nano LED spotlights
- Prospex Line 2, 5 and 10 lamp
- TubeLED Mini Pendant
- TubeLED Mico Pendant
- Prospex Linear



<sup>\*</sup> End feed only required on one end of profile run. Choose left or right feed depending on where cable entery point is most convieient.

§ International

#### System Builder - FineLINE Pendent **Pendent Profile** White: Black: 1m - FL001-1-PM/SM-WH 1m - FL001-1-PM/SM-BK 2m - FL001-2-PM/SM-BK 2m - FL001-2-PM/SM-WH 3m - FL001-3-PM/SM-WH 3m - FL001-3-PM/SM-BK 900mm Max 1m: x2 Single Suspension Suspension kits 24 kg **1.5m:** 9500-KIT1-1.5 **3m:** 9500-KIT1-3 900mm Max 900mm Max **5m:** 9500-KIT1-5 2m: x3 Suspension kits 24 kg 24 kg Trim End Cap 900mm Max 900mm Max 900mm Max White: 3m: x4 FL001-EC-WH Suspension kits Black: FL001-EC-BK 24 kg 24 kg 24 kg End Feed- Right \* Corner White: 9501-KR-WH White: Black: 9511-KE-WH 9501-KR-BK Black: 9511-KE-BK **Corner Section** White: FL001-90-WH Black: FL001-90-BK Joining Connector White: 9503-S-WH **Trim End Cap** Black: 9503-S-BK White: FL001-EC-WH Joining Suspension Black: FL001-EC-BK Kit 1.5m: 9500-KIT2-1.5 **Blanking Cover** End Feed- Left \* **3m:** 9500-KIT2-3 White Black 1m - FL-BC-1-WH 1m - FL-BC-1-BK 2m - FL-BC-2-WH 2m - FL-BC-2-BK 5m: 9500-KIT2-5 White: 9501-KL-WH 2m - FL-BC-2-BK Black: 3m- FL-BC-3-WH | 3m - FL-BC-3-BK 9501-KL-BK

<sup>\*</sup> End feed only required on one end of profile run. Choose left or right feed depending on where cable entery point is most convieient.