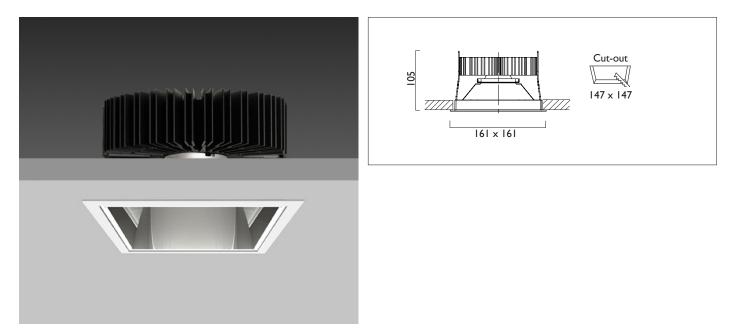



SQUARE XI61 IP44

SQUARE X161 with Xicato LED recessed downlighter with deep cone reflector finished in specular silver, clear glass cover and white ceiling trim. Overall size 161 \times 161mm, cut out 147 \times 147mm.



Product Number	C8827/*Engine
Lamp Type	Xicato LED, Up to 3000 lumens
Reflector	Specular Silver
Beam Angle	20°
Construction	Aluminium / Steel / Glass
Ceiling Trim	White RAL 9010
IP	IP44
Control	Driver



EN 60598-1 WEE/AE0290TY

CE





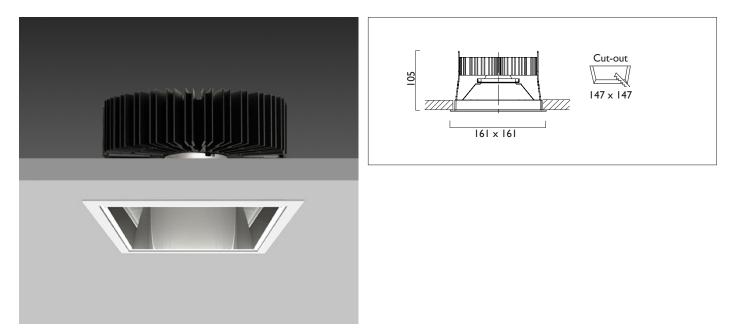
QM SV ISO 14001 REGISTERED FIRM

DESIGNED ARCHITECTURAL LIGHTING CO LTD, 6 CONQUEROR COURT, SPILSBY ROAD, ESSEX RM3 8SB TELEPHONE: +44 (0) 1708 381 999 FAX: +44 (0) 1708 381 585 E-MAIL: sales@dal-uk.com




SQUARE XI61 IP44

SQUARE X161 with Xicato LED recessed downlighter with deep cone reflector finished in specular silver, clear glass cover and white ceiling trim. Overall size 161×161 mm, cut out 147×147 mm.



Product Number	C8847/*Engine
Lamp Type	Xicato LED, Up to 3000 lumens
Reflector	Specular Silver
Beam Angle	40°
Construction	Aluminium / Steel / Glass
Ceiling Trim	White RAL 9010
IP	IP44
Control	Driver



EN 60598-1 WEE/AE0290TY

()






QM SV ISO 14001 REGISTERED FIRM

DESIGNED ARCHITECTURAL LIGHTING CO LTD, 6 CONQUEROR COURT, SPILSBY ROAD, ESSEX RM3 8SB TELEPHONE: +44 (0) 1708 381 999 FAX: +44 (0) 1708 381 585 E-MAIL: sales@dal-uk.com




SQUARE XI61 IP44

SQUARE X161 with Xicato LED recessed downlighter with deep cone reflector finished in specular silver, clear glass area and white ceiling trim. Overall size 161×161 mm, cut out 147×147 mm.



Product Number	C8867/*Engine
Lamp Type	Xicato LED, Up to 2000 lumens
Reflector	Specular Silver
Beam Angle	60°
Construction	Aluminium / Steel / Glass
Ceiling Trim	White RAL 9010
IP	IP44
Control	Driver



EN 60598-1 WEE/AE0290TY

CE





QM SV ISO 14001 REGISTERED FIRM

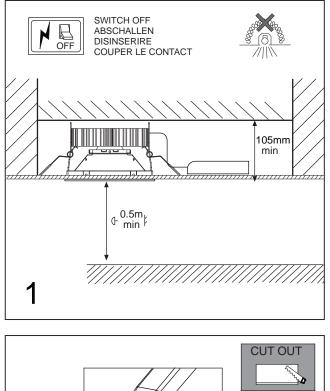
DESIGNED ARCHITECTURAL LIGHTING CO LTD, 6 CONQUEROR COURT, SPILSBY ROAD, ESSEX RM3 8SB TELEPHONE: +44 (0) 1708 381 999 FAX: +44 (0) 1708 381 585 E-MAIL: sales@dal-uk.com

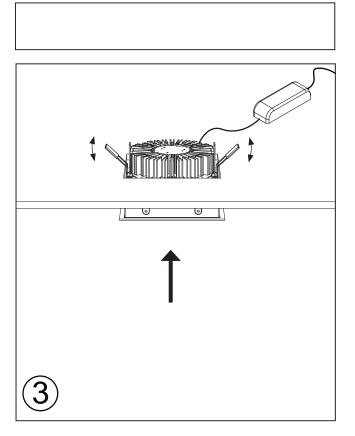
Square X161 Installation and Maintenance Procedure

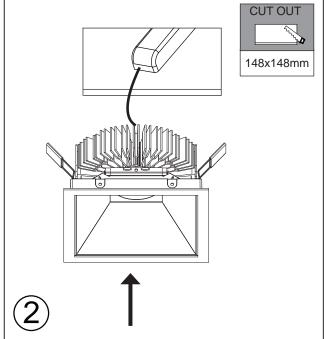


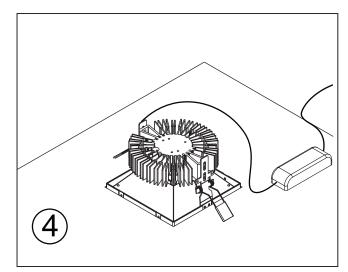
PRODUCT NUMBER: C87XX SERIES - IP20 C88XX SERIES - IP44 Country of origin United Kingdom WEE/EA0290TY

ALL LED PRODUCTS REQUIRE THE USE OF A SUITABLE RATED DRIVER (SUPPLIED).









- IP20 VERSION DO NOT OPERATE IN DAMP OR CORROSIVE SITUATIONS.
- WARNING, SWITCH OFF MAINS BEFORE INSTALLING, OR SERVICING.
- RETAIN PROCEDURE FOR FUTURE USE.

R0-26021**6**

DESIGNED ARCHITECTURAL LIGHTING CO LTD, 6 CONQUEROR COURT, SPILSBY ROAD, HAROLD HILL, ESSEX RM3 8SB, TELEPHONE +44 (0) 1708 381999 FAX+44 (0) 1708 381585 E-MAIL sales@dal-uk.com

General Installation and Maintenance Procedure for Designed Architectural Lighting Luminaires

General Information

- Follow instruction sheet to ensure safe and reliable operation of product. Retain for future reference.
- The product should NOT be modified. Any modification will negate the safety mark/approvals, and may render the product unsafe.
- DAL accepts no responsibility for modified products. Modifications includes devices fitted between the lamp and lamp holder.
- All replacement component should be identical with those replaced. Disposal to be as manufacturer's instructions.
- DAL track luminaire must only be used on DAL track system or equivalent for which they are designed.

Installation and Supply

- Unless specified otherwise, all products are IP20 (ordinary). DO NOT operate in damp or corrosive situations.
- Disconnect from mains supply before; Intallation, maintenance or replacing fuse or lamp.Care must be taken when drilling holes near existing installation wiring, to avoid electric shock.
- Metal enclosed, Class II and Class III products must not be mounted in contact with or close to Earthed metal work, e.g. structural system of suspended ceilings.
- S.E.L.V. To be used with Double Insulated. Extra Low Voltage, Safety Isolating Transformer or Driver only.
- When dimming is required, low voltage fittings should only be operated by a specifically rated dimmer.
- DAL accepts no responsibility for the effects of corrosive element in the installation/atmosphere.
- Any closure or ceiling void which prevents normal heat dissipotion may cause reduced performance, overheating and risk of fire.

Maintenance

- Only lamps of correct type and rating should be used, and fully and correctly inserted into the lampholder. Manufacturers instructions should be complied with.
- Certain lamp types (Metal Halide / Tungsten Halogen) reach maximum temperature rapidly. Care must be taken when adjusting or relamping.
- Metal Halide Lamps Replace failed lamps promptly to avoid ballast damage.
- Replace all cracked or damaged safety glass immediately.
- Regular and careful cleaning is required to ensure optimum performance and safety. Designed Architectural Lighting accepts no responsibility for the effect of solvents used when installing, servicing or re-decorating the surround, or for the accumulation of dust and dirt.

R2-010715

DESIGNED ARCHITECTURAL LIGHTING CO LTD, 6 CONQUEROR COURT, SPILSBY ROAD, HAROLD HILL, ESSEX RM3 8SB, TELEPHONE +44 (0) 1708 381999 FAX+44 (0) 1708 381585 E-MAIL sales@dal-uk.com

