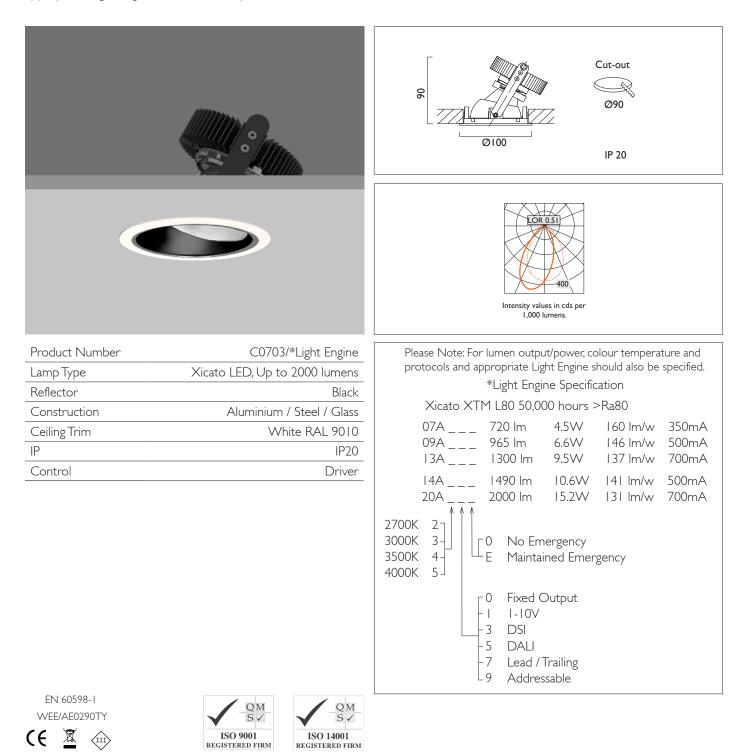
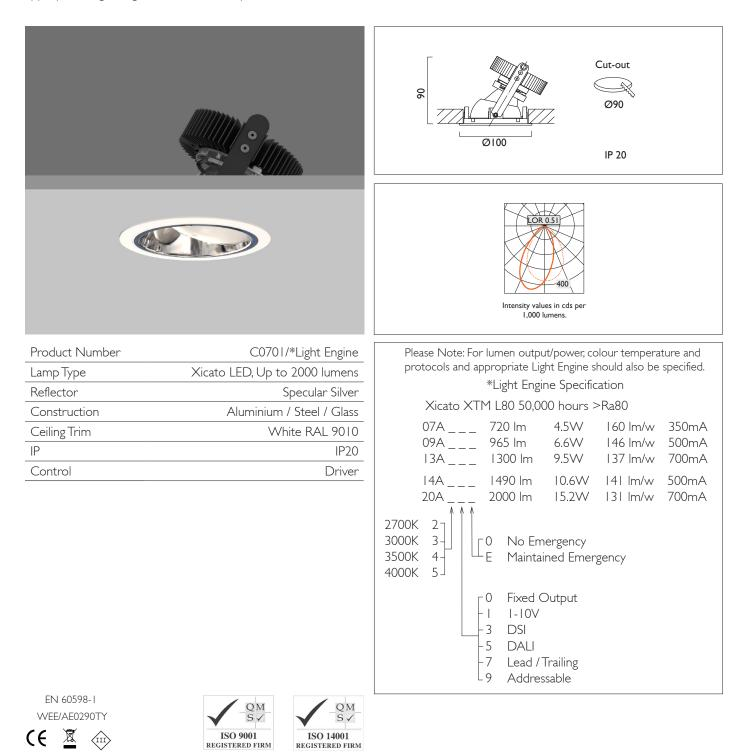


AMBIANCE X100 with Xicato LED recessed wallwasher with deep cone reflector and spread lens, finished in black, and white ceiling trim. Overall diameter 100mm, cut out 90mm.



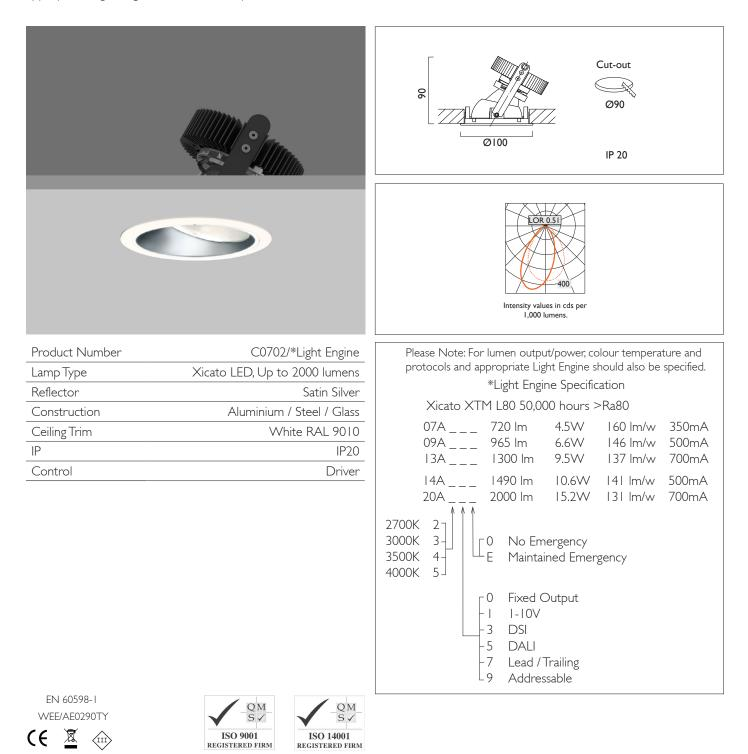


AMBIANCE X100 with Xicato LED recessed wallwasher with deep cone reflector and spread lens, finished in specular silver, and white ceiling trim. Overall diameter 100mm, cut out 90mm.



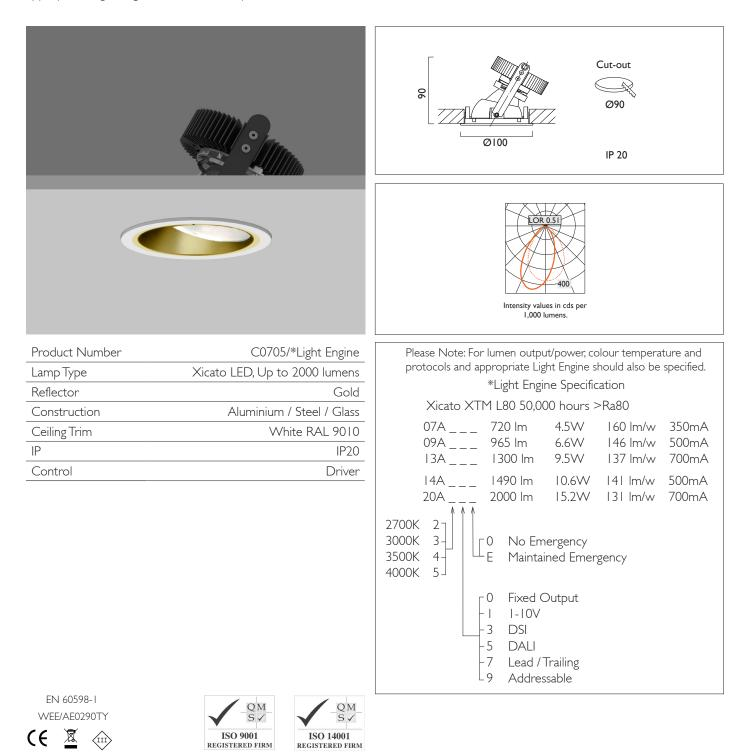


AMBIANCE X100 with Xicato LED recessed wallwasher with deep cone reflector and spread lens, finished in satin silver, and white ceiling trim. Overall diameter 100mm, cut out 90mm.



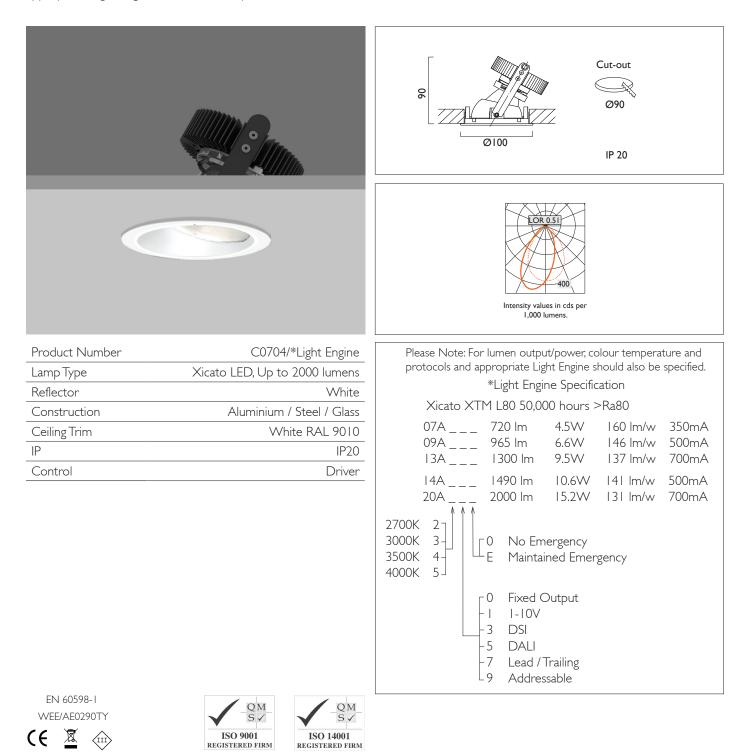


AMBIANCE X100 with Xicato LED recessed wallwasher with deep cone reflector and spread lens, finished in gold, and white ceiling trim. Overall diameter 100mm, cut out 90mm.





AMBIANCE X100 with Xicato LED recessed wallwasher with deep cone reflector and spread lens, finished in white, and white ceiling trim. Overall diameter 100mm, cut out 90mm.

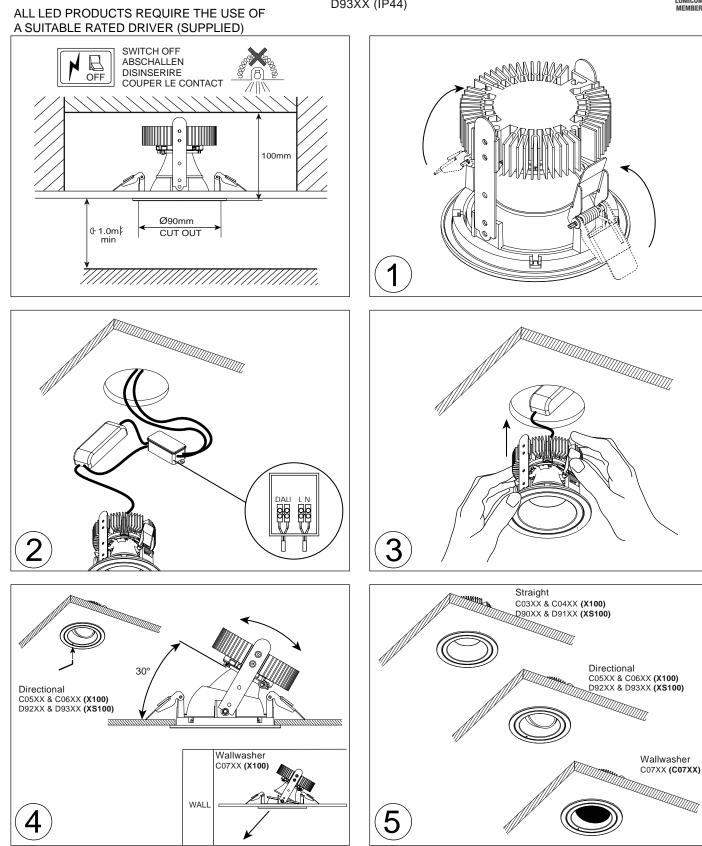


Ambiance X100 & XS100

PRODUCT NUMBER:- C03XX (IP20)

Installation and Maintenance Procedure

C04XX (IP44)

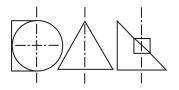


WARNING. SWITCH OFF MAINS BEFORE INSTALLING OR SERVICING

REPLACE ANY CRACKED GLASS RETAIN PROCEDURE FOR FUTURE USE

IL0044: R0-140916VC

DESIGNED ARCHITECTURAL LIGHTING CO LTD, 6 CONQUEROR COURT, SPILSBY ROAD, HAROLD HILL, ESSEX, RM3 8SB, TELEPHONE +44 (0) 1708 381999 FAX +44 (0) 1780 381585 E-MAIL sales@dal-uk.com



Country of origin 👬 🗘 (E 🕱 United Kingdom 220-240V~50/60 HZ WEE/EA0290TY



C05XX (IP20) D90XX (IP20) D91XX (IP44) C06XX (IP44) C07XX (IP20)

D92XX (IP20) D93XX (IP44)

General Information

- Follow instruction sheet to ensure safe and reliable operation of product. Retain for future reference.
- The product should NOT be modified. Any modification will negate the safety mark/approvals, and may render the product unsafe.
- DAL accepts no responsibility for modified products. Modifications includes devices fitted between the lamp and lamp holder.
- All replacement component should be identical with those replaced. Disposal to be as manufacturer's instructions.
- DAL track luminaire must only be used on DAL track system or equivalent for which they are designed.

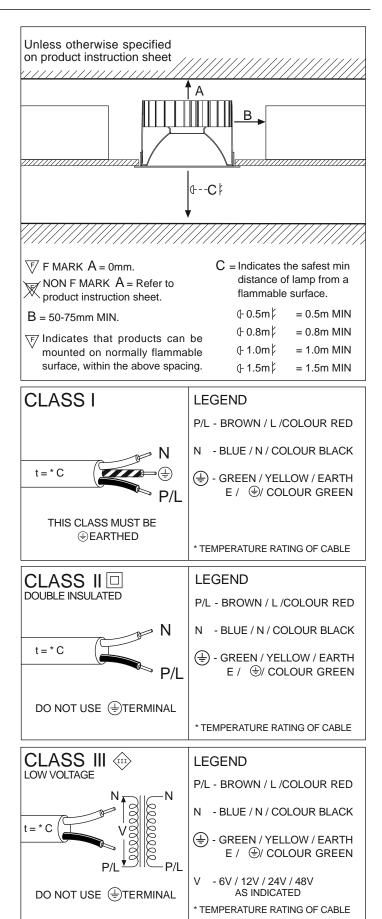
Installation and Supply

- Unless specified otherwise, all products are IP20. DO NOT operate in damp or corrosive situations.
- Disconnect from mains supply before installation, maintenance or replacing fuse or lamp. Care must be taken when drilling holes near existing installation wiring, to avoid electric shock.
- Metal enclosed, Class II and Class III products must not be mounted in contact with or close to Earthed metal work, e.g. structural system of suspended ceilings.
- S.E.L.V. To be used with Double Insulated. Extra Low Voltage, Safety Isolating Transformer or Driver only.
- When dimming is required, low voltage fittings should only be operated by a specifically rated dimmer.
- DAL accepts no responsibility for the effects of corrosive element in the installation/atmosphere.
- Any closure or ceiling void which prevents normal heat dissipation may cause reduced performance, overheating and risk of fire.

Maintenance

- Only lamps of correct type and rating should be used, and fully and correctly inserted into the lampholder. Manufacturers instructions should be complied with.
- Certain lamp types (Metal Halide / Tungsten Halogen) reach maximum temperature rapidly. Care must be taken when adjusting or relamping.
- Metal Halide Lamps Replace failed lamps promptly to avoid ballast damage.
- Replace all cracked or damaged safety glass immediately.

• Regular and careful cleaning is required to ensure optimum performance and safety. Designed Architectural Lighting accepts no responsibility for the effect of solvents used when installing, servicing or re-decorating the surround, or for the accumulation of dust and dirt.



GENERAL INSTALLATION: R2