THE LUX COMPANY Dela SRE Surface Can LED Downlight with Philips DLM Flex



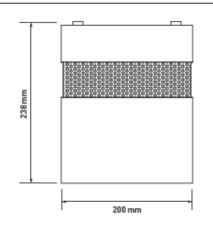
DESCRIPTION





Surface mounted or pendant luminaire fitted with a satin etched reflector and designed for applications with restricted access or no ceiling void. Built around the Philips DLM Flex module and Xitanium driver for optimum performance and long life, it offers a range of lumen outputs, dimming options, a choice of accessories and colour combinations.

SPECIFICATIONS



Nominal weight	3 kg
Mains voltage	220 - 240 V
Mains frequency	50 - 60 Hz
Ingress protection (front)	IP20
Ingress protection (rear)	IP20
Operating ambient temperature	-25°C to +35°C
Colour consistency - MacAdam Ellipse	3 SDCM
Warranty	5 years
Power factor	>0.9
Colour rendering	R _a 80
Beam angle	57°

SURFACE MOUNTED









PENDANT











PERFORMANCE DATA

Colour Temp (K)	Luminaire Output (Llm)	Luminaire Power (W)	Luminaire Efficacy (Llm/W)	UGR	Model Ref
3000	1068	15.1	70.9	16.8	SRE1130/XYZ
3000	1778	25.1	71.0	18.6	SRE2030/XYZ
3000	2537	33.9	74.9	19.8	SRE3030/XYZ
3000	3474	48.2	72.1	20.9	SRE5030/XYZ
4000	1168	15.1	77.6	17.1	SRE1140/XYZ
4000	1946	25.2	77.3	18.9	SRE2040/XYZ
4000	2769	34.0	81.5	20.1	SRE3040/XYZ
4000	3792	48.3	78.6	21.2	SRE5040/XYZ

LIFE

Model Ref	25°C Ambient Temperature			
	L90 / B10	L80 / B10	L70 / B10	
SRE1130/XYZ	20,000 h	43,000 h	>60,000 h	
SRE1140/XYZ	20,000 h	43,000 h	>60,000 h	
SRE2030/XYZ	20,000 h	43,000 h	>60,000 h	
SRE2040/XYZ	20,000 h	43,000 h	>60,000 h	
SRE3030/XYZ	20,000 h	42,000 h	>60,000 h	
SRE3040/XYZ	20,000 h	42,000 h	>60,000 h	
SRE5030/XYZ	17,000 h	37,000 h	59,000 h	
SRE5040/XYZ	17,000 h	37,000 h	59,000 h	

[&]quot;L VALUE" = % of initial lumens maintained after specified time

EXAMPLE - 50,000 hours L70 / B50

"L70" = 70% of initial lumens maintained after 50,000 hours

"B50" = 50% of fittings will have depreciated below 70% of the initial lumens after 50,000 hours

OR 50% of fittings will have maintained 70% of the initial lumens after 50,000 hours


[&]quot;B VALUE" = % of fittings that will have depreciated below the L value after specified time



OPTIONS



T+DALI Touch dimming / DALI



/LEM60 Emergency 60°



/LEMS60 Self-test emergency 60°



/SUS 2 m suspension kit in white

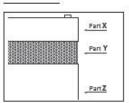


/SUS 2 m suspension kit in grey



/SUS 2 m suspension kit in black

FINISHES



MIX OR MATCH Finishes may be mixed or matched as required



/WWW White finish



/GGG Grey finish



/BBB Black finish



Example: /WGB White, grey, black

ACCESSORIES (FACTORY FIT ONLY)



TA310/FROST Frosted vertical halo



TA310/BLUE Blue vertical halo



TA340 Clear glass



TA341 Centre etched glass



TA342 Fully etched glass



ACCESSORIES (FACTORY FIT ONLY) CONTINUED



TA343 Clear polycarbonate



TA344 Opal polycarbonate

PRODUCT VARIATIONS



Coloured body Specify any RAL colour



Reflector finish Please speak to Sales



Plug and socket systems To your specification



Reduced outputs
To your specification



Product variations Other specifications available on request