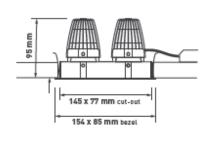


DESCRIPTION



Architectural twin mini-downlight featuring a discreet low profile bezel with a deep matt black baffle to minimise glare. Ideal for use as part of a linear lighting scheme. Powered by Tridonic SLE and fitted with a medium beam reflector and integral IP44 protective lens. Narrow beam and white softlight baffle versions available along with dimming, emergency and high colour rendering options. Complements ACB single and triple as well as a range of wall wash and round mini-downlights: ACC, ACJ and ACA.

SPECIFICATIONS





| Nominal weight | 0.7 kg |
|--------------------------------------|-------------------|
| Mainsvoltage | 220 - 240 V |
| Mains frequency | 50 - 60 Hz |
| Ingress protection (front) | IP44 |
| Ingress protection (rear) | IP20 |
| Mains lead | 500 mm LSF |
| Dimming lead | 500 mm 2 core LSF |
| Colour consistency - MacAdam Ellipse | 3 SDCM |
| Warranty | 5 years |
| Power factor | >0.95 |
| Beam angle | 35° |
| | |

PERFORMANCE DATA


| Colour Temp (K) | Luminaire Output (Llm) | Luminaire Power (W) | Luminaire Efficacy (Llm/W) | UGR | Colour Rendering (R _a) | Operating Ambient Temperature (°C) | Model Ref |
|--------------------|---------------------------|------------------------|-------------------------------|-----|---------------------------------------|--|-----------|
| 2700 | 1050 | 14.5 | 72.4 | <16 | 90 | -25 to +35 | ACB201 |
| 2700 | 1390 | 22.0 | 63.2 | <16 | 90 | -25 to +25 | ACB204 |
| 3000 | 1261 | 14.5 | 87.0 | <16 | 80 | -25 to +35 | ACB202 |
| 3000 | 1677 | 22.0 | 76.2 | <16 | 80 | -25 to +25 | ACB205 |
| 4000 | 1316 | 14.5 | 90.8 | <16 | 80 | -25 to +35 | ACB203 |
| 4000 | 1749 | 22.0 | 79.5 | <16 | 80 | -25 to +25 | ACB206 |



OPTIONS



/NB 32° narrow beam reflector



19 High colour rendering. Contact Sales



/ECO SwitchDIM, DALI or DSI



/BTC Casambi / Bluetooth wireless network



/EM EM conversion



/EMD DALI / self test emergency conversion



/SPC Single Point Connection to an ILEM product



Wall wash available Single only Please see ACC datasheet

SOFTLIGHT BAFFLE

/WSB

White softlight baffle



Round available Please see ACJ and ACA datasheets

PLASTER-IN OPTION



/PI Plaster-in bezel version single only (cut-out 81 x 81 mm)

PRODUCT VARIATIONS




Coloured bezels Specify any RAL colour

www.theluxcompany.nl



Coloured baffles Specify any RAL colour



Plug and socket systems To your specification



Reduced outputs To your specification