

COOLEDGE LIGHT QUALITY METRICS SPECIALTY ILLUMINATION SOLUTIONS: FLUSH MOUNT - 2700K

NOTES ABOUT LIGHT QUALITY METRICS DATA:

- Values shown are TYPICAL actual performance of individual units may vary
- The data presented has been generated in accordance with LM-79-08
- A complete summary of LM-79-08 data is provided for a nominal 1'x1' (300mm x 300mm) area assuming the High Flux option for Specialty Illumination Solutions Flush Mount; however, spectral and color rendering data is applicable to models of the same CCT at all flux levels including:
 - Spectral Power Distribution (SPD)
 - Nominal CCT
 - Chromaticity
 - R_f and R_d (TM-30-15)
 - CRI (R₃) and R-values
 - D_{uv}

SELECTED DEFINITIONS

- Candlepower: As presented in this document it is the same as "candela" the SI unit of measurement for light intensity.
- CRI (R_a): The general Color Rendering Index based on 8 CIE reference pastel color samples.
- D_{uv} : The American National Standards Institute (ANSI) references D_{uv} , a metric based on the CIE 1976 color space that quantifies the distance between the chromaticity of a given light source and a blackbody radiator of equal CCT. A negative D_{uv} indicates that the source is "below" the Planckian locus (blackbody curve), potentially having a red/blue tint, whereas a positive D_{uv} indicates that the source is "above" the curve, potentially exhibiting a green tint.
- Nominal CCT Quadrangles: ANSI has defined acceptable chromaticity quadrangles for LED binning in relation to the blackbody curve within CIE color space. The data presented shows the typical chromaticity coordinate within the relevant quadrangle.
- R-value (R_i): The R-value is a mathematical calculation measuring how similar a light source renders a particular color compared to a reference blackbody source of the same CCT. R-values are not absolute and therefore cannot be used as a specific measurement of color rendering. For example, a 2700K source may have a lower R9 value than a 5700K source, however, in absolute terms the 2700K source will render saturated red much better than the 5700K source because of the relative abundance of red in the spectral power distribution (SPD) for the 2700K source in comparison.
- R1-R15: The data presented include the special CRI set of CIE 14 samples and the Japanese Industrial Standard (JIS) for R15.
- R_f: The IESNA TM-30-15 technical memorandum for measuring color rendering defines a "fidelity" index, R_f that is similar to CRI and quantifies the average difference in appearance between the test source and a reference source based on 99 reference colors.
- R_g : The IESNA TM-30-15 technical memorandum for measuring color rendering defines a "gamut" index, R_g , that quantifies the average difference in color saturation between the test source and a reference source based on 99 reference colors.

COOLEDGE LIGHT QUALITY METRICS SPECIALTY ILLUMINATION SOLUTIONS: FLUSH MOUNT - 2700K

LIGHTING PROPERTIES: TYPICAL PERFORMANCE

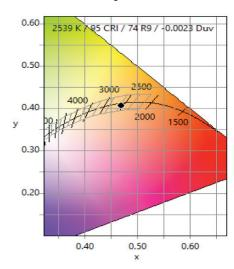
TEST CONDITIONS

Temp (°C)	DC Voltage (V)	Current (A)	Power (W)
23.0	58	0.116	6.7

COLOR RENDERING INDEX DETAILS

INDEX DETAILS			
Refernce	Value		
R1	97		
R2	99		
R3	97		
R4	95		
R5	97		
R6	95		
R7	91		
R8	86		
R9	74		
R10	99		
R11	97		
R12	85		
R13	98		
R14	100		
R15	94		

NOMINAL CCT QUADRANGLES



CHROMATICITY COORDINATES

Chromaticity (x)	0.4693
Chromaticity (y)	0.4061
Chromaticity (u)	0.2707
Chromaticity (v)	0.3514
Chromaticity (u')	0.2707
Chromaticity (v')	0.5271
Duv	-0.0023

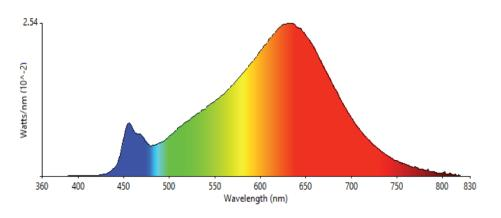
SUMMARY OF RESULTS

Total Lumen Output	345 Lumens	
Luminaire Efficacy	51 lm/W	
Maximum Candela	119.6 Candela	
CCT	2539 K	
CRI	95	
Duv	-0.0023	
TM-30 R _f	91	
TM-30 R _g	99	

INTENSITY (CANDLEPOWER) SUMMARY

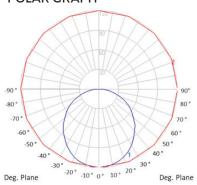
•			
Angle	Mean CP	Lumens	
0	100%	10.00/	
5	100%	100%	
10	98%	98%	
15	96%	98%	
20	92%	90%	
25	88%	90%	
30	83%	77%	
35	78%	1170	
40	72%	61%	
45	65%	01%	
50	58%	4.40/	
55	51%	44%	
60	45%	270/	
65	37%	27%	
70	29%	120/	
75	21%	13%	
80	14%	20/	
85	6%	3%	
90	0%		

SPECTRAL POWER DISTRIBUTION (SPD)



Testing was performed in accordance with LM-79-08.

POLAR GRAPH



W cooledgelighting.com

Cooledge Lighting reserves the right to change materials or modify the design of its product without notification as part of the company's continuing product improvement program.