
Project Name: Fixture Type:

Fixture Code: Quantities:











OOOOH RING refashions the perennial classic ring pendant with an innovative louver design. An array of ellipses is incurved with the profile to add a subtle aesthetic and create a sublime lighting effect. The louver system not only tempers the starkness of the commonly exposed diffuser and adds an enchanting decorative feature, but also offers visual comfort by minimizing glare. The injection-molded louvers come in 5 finishes: Black for the highest glare control, White for higher reflectance and performance, and for an interior design enhancement, satinized finishes Satin Chrome, Satin Gold, and Satin Champagne. **OOOOH RING** is also available with an acoustic panel in 6 finishes which adds another decorative dimension while offering sound-absorbing functionality.

GENERAL SPECIFICATION

Body

Aluminum.

Suspension

Steel cables.

Diffuser

Opal acrylic.

Delivered lumens

Delivered lumens & LPW based on 4000K CRI 80+.

Remote Emergency

Emergency option provides a 1.5 hour (3 hours for EU) emergency lighting facility. The remote system includes the inverter module, NiCad batteries and a remote wall/ceiling LED charge indicator and test switch (NA only) Maximum distance between wall/ceiling plate and luminaire is 15' (4.5m). Test switch fits a single gang box (not supplied).

Reported L70 @25°C (77°F)

> 102,000 hrs @ 2000 lumens/ft (6000 lumens/m).

Estimated L70 @25°C (77°F)

> 178,000 hrs @ 2000 lumens/ft (6000 lumens/m).

MOUNTING & OPTICS









Suspended Direct Suspended Direct/Indirect

Indirect

Finish

Powder coated.

Power cable

Silver braided.

Drivers

HPF electronic drivers for 120-277V, 347V (EU-240V).

Mechanical

Luminaires mount directly over J box (by others).

Acoustic Panels NRC Rating

0.80.

Acoustic Panels Class A Fire Rating

ASTM E-84 material.

Acoustic Panels Material

100% recycled polyester fiber (PET).

Acoustic Panels Thickness

12mm (0.5").

Design

US Pat. No. D969,395.

HOW TO ORDER

A. LUMINAIRE

HLNP1P02 2ft, Direct, 5700 lms **HLNP1P06** 6ft, Direct, 16700 lms

HLNP2P04 4ft, Direct/Indirect, 11100 Ims Direct, 15000 Ims Indirect

HLNP1P03 3ft, Direct, 8400 lms **HLNP1P07** 7ft, Direct, 19100 lms

HLNP2P05 5ft, Direct/Indirect, 13900 lms Direct, 18500 lms Indirect

HLNP1P04 4ft, Direct, 11100 lms **HLNP2P02** 2ft, Direct/Indirect, 5700 lms Direct. 7500 lms Indirect

HLNP2P06 6ft, Direct/Indirect, 16700 lms Direct, 22200 lms Indirect

HLNP1P05 5ft, Direct, 13900 lms **HLNP2P03** 3ft, Direct/Indirect, 8400 lms Direct, 11100 lms Indirect

HLNP2P07 7ft, Direct/Indirect, 19100 lms Direct, 25000 lms Indirect

All data shown based on max values and white louver. Longer than normal lead-times may apply, consult factory.

B. LOUVERS

LV2 Black
LV9 Satin Champagne

LV3 White

LV4 Satin Chrome

LV6 Satin Gold

C. LUMENS (DIRECT)

LPF070 200 lm/ft **LPF070** 700 lm/ft

LPF030 300 lm/ft **LPF090** 900 lm/ft

LPF040 400 lm/ft

LPF050 500 lm/ft

Lumens/ft are determined by the color of the Louver. Consult website for available lumens/ft based on selected louver.

D. LUMENS (INDIRECT)

LPG000 Not required **LPG090** 900 lm/ft

LPG030 300 lm/ft **LPG110** 1100 lm/ft LPG050 500 lm/ft

CTA40 4000K

LPG070 700 lm/ft

E. CRI

CR80 CRI 80+ **CR90** CRI 90+

F. CCT

CTA30 3000K **CTA35** 3500K

G. UPPER DIFFUSER

UDO Not required **UD2** Opal diffuser

H. VOLTAGE

V1 120/277V **V2** 240V ¹ **V3** 347V ²

I. DIMMING (REMOTE ONLY)

DA01 0-10V Dimming 1.0% **DA30** DSI/switchDim²

DA02 0-10V Dimming 0.1% ¹

DA20 DALI Dimming 0.1% 1

DA21 DALI Dimming 1.0% 1

All drivers are remote only.

¹ Not available in North America.

² Only available with DA01.

¹ Not available with V3.

² Not available in North America.

J. SUSPENSION

SS1 Vertical, Remote driver **SS2** Hub, Remote driver **SS3** Hub, Integral driver ¹

¹ Not available with HPNP2P07.

K. FIXTURE FINISH

FA01 WhiteFA02 Black Metallic - TexturedFA20 Silver Metallic - TexturedFA25 Gold MetallicFA27 Wood grain - Light Cherry 1FA28 Wood grain - Dark Walnut 1FA44 Midnight Blue Metallic - TexturedFA45 Copper MetallicFA46 Charcoal Metallic - TexturedFA47 Bronze Metallic - TexturedFA52 Champagne MetallicFA53 Red Metallic - Textured

L. CANOPY FINISH

CF01 White CF02 Black Metallic - Textured CF20 Silver Metallic - Textured CF25 Gold Metallic

CF44 Midnight Blue Metallic - Textured CF45 Copper Metallic CF46 Charcoal Metallic - Textured CF47 Bronze Metallic - Textured

CF52 Champagne Metallic **CF53** Red Metallic - Textured

M. ACOUSTIC PANEL COLOR

AP00 Not required AP04 White AP13 Apple Green AP22 Blue

AP11 Light Gray AP26 Sesame Gray AP27 Black

Available up to 4ft. Larger sizes available with visible seam, consult factory.

Volume Discounts are available on all acoustic products, contact the factory for a quote.

For accompanying non-illuminating acoustic panels see our Acoustic Circles, Quads and Triangles spec pages.

Other finishes available. Consult factory.

N. EMERGENCY

E0 Not required **E2** Emergency system - Remote

O. CIRCUIT

CS1 Single circuit **CS2** Dual circuit

P. CONTROLS

CO Not required **C1** Encelium/Zigbee

¹ Longer than normal lead times may apply, consult factory.

TECHNICAL DATA

LUMINAIRE

All data shown based on max values and white louver.


Longer than normal lead-times may apply, consult factory.

| Code | HLNP1P02 | HLNP1P03 | HLNP1P04 | HLNP1P05 | HLNP1P06 | HLNP1P07 |
|--|---------------------------------------|---------------------------------------|-------------------------------------|--|--|--|
| Diameter | 2ft | 3ft | 4ft | 5ft | 6ft | 7ft |
| Light Direction | Direct | Direct | Direct | Direct | Direct | Direct |
| Wattage | 51 | 75 | 101 | 124 | 149 | 168 |
| Direct Ims | 5700 | 8400 | 11100 | 13900 | 16700 | 19100 |
| Indirect Ims | | | | | | |
| Lms/Ft | 900 | 900 | 900 | 900 | 900 | 900 |
| LPW | 113 | 112 | 110 | 112 | 112 | 113 |
| Suspension Points | 3 | 3 | 3 | 3 | 3 | 6 |
| | | | | | | |
| Code | HLNP2P02 | HLNP2P03 | HLNP2P04 | HLNP2P05 | HLNP2P06 | HLNP2P07 |
| Code Diameter | HLNP2P02 2ft | HLNP2P03 3ft | HLNP2P04 4ft | HLNP2P05 5ft | HLNP2P06 6ft | HLNP2P07 7ft |
| | | | | | | |
| Diameter | 2ft | 3ft | 4ft | 5ft | 6ft | 7ft |
| Diameter Light Direction | 2ft Direct/Indirect | 3ft Direct/Indirect | 4ft Direct/Indirect | 5ft Direct/Indirect | 6ft Direct/Indirect | 7ft Direct/Indirect |
| Diameter Light Direction Wattage | 2ft Direct/Indirect 102 | 3ft Direct/Indirect 150 | 4ft Direct/Indirect 202 | 5ft Direct/Indirect 248 | 6ft Direct/Indirect 298 | 7ft Direct/Indirect 336 |
| Diameter Light Direction Wattage Direct Ims | 2ft Direct/Indirect 102 5700 | 3ft Direct/Indirect 150 8400 | 4ft Direct/Indirect 202 11100 | 5ft Direct/Indirect 248 13900 | 6ft Direct/Indirect 298 16700 | 7ft Direct/Indirect 336 19100 |
| Diameter Light Direction Wattage Direct Ims Indirect Ims | 2ft Direct/Indirect 102 5700 7500 | 3ft Direct/Indirect 150 8400 11100 | 4ft Direct/Indirect 202 11100 15000 | 5ft Direct/Indirect 248 13900 18500 | 6ft Direct/Indirect 298 16700 22200 | 7ft Direct/Indirect 336 19100 25000 |

LOUVERS



FIXTURE FINISH




¹ Longer than normal lead times may apply, consult factory.

CANOPY FINISH



ACOUSTIC PANEL COLOR



Available up to 4ft. Larger sizes available with visible seam, consult factory.

Volume Discounts are available on all acoustic products, contact the factory for a quote.

For accompanying non-illuminating acoustic panels see our Acoustic Circles, Quads and Triangles spec pages.

Other finishes available. Consult factory.

APPROVALS











73.60" (1869mm)

85.60" (2174mm)

6ft

DIMENSIONAL DIAGRAMS

